Hoshizaki reserves the right to change specifications without notice.

KML-451M_H

TEORITICAN I

KML-451M_H 6/11 Item # 13211

CUBER DIMENSIONS W x D x H

KML-451M_H 30 x 27^{3/8} x 22







Also available on Bins: B-700PF/SF B-800PF/SF

> Large Bins: B-1150SS B-1300SS B-1500SS B-1650SS

B-900PF/SF

DB-200



Air-Cooled Shown on an optional B-500

KML-451MWH Water-Cooled



- Up to 429 lbs. of ice production per 24 hours
- Durable stainless steel exterior
- Individual crescent cube
- Protected by H-GUARD Plus Antimicrobial Agent f-GUARD
- CycleSaver® Design
 Crassar
- EverCheck[®] alert system
- Stainless steel evaporator
- Removable air filters
- R-404A Refrigerant
- * The KML-451MAH is ENERGY STAR qualified.



Warranty Valid in United States, Canada, Puerto Rico, & U.S. Territories. Contact factory for warranty in other countries. Three Year - Parts & Labor on entire machine. Five Year - Parts & Labor on: Evaporator. Five Year - Parts on: Compressor, air-cooled condenser coil.



KML-451M H LOW-PROFILE MODULAR CRESCENT CUBER

DIMENSIONS WxDxH **KML-451M_H** 30 × 27^{3/8} × 22

 Air-cooled Water-cooled

AIR-COOLED

Water Temp° F.		50°	70°	90°
°. Е.	70°	401	386	355
Air Temp°	80°	389	366	329
	90°	386	349	314

WATER-COOLED

Water Temp° F.		50°	70°	90°
р°. Г.	70°	429	425	408
Air Temp°	80°	426	421	396
	90°	425	417	395

UTILITY CONSUMPTION

Model Number		duction Cycle Cubes	KWH per 100 LBS. 90/70	Potable Water Gal. per 100 lbs.	^{Condenser} Water Gal. per 100 lbs.
KML-451MAH	7.6	360	6.1	18.0	NA
KML-451MWH	7.8	360	5.2	20.0	110

SPECIFICATIONS

Model Number	Condenser	Amperage	Min. Circuit Ampacity	Shipping Weight
KML-451MAH	Air-Cooled	9.5	20A	185 lbs.
KML-451MWH	Water-Cooled	9.8	20A	185 lbs.

STORAGE BINS

Model Number	Application Capacity	ARI-Rated Capacity	
B-250	250 lbs.	230 lbs.	
B-500	500 lbs.	360 lbs.	
B-700	700 lbs.	550 lbs.	
B-800	800 lbs.	600 lbs.	
B-900	900 lbs.	660 lbs.	
B-1150	1150 lbs.	N/A	
B-1300	1275 lbs.	N/A	
B-1500	1490 lbs.	N/A	
B-1650	1605 lbs.	N/A	

ELECTRICAL & PLUMBING/KML-451M_H

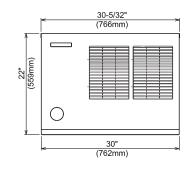
• 115/60/1

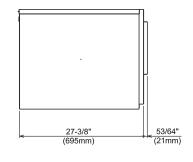
• 20 Amp Max Fuse/HACR Breaker Size

• 1/2" OD copper or equivalent independent potable water supply

• 3/4" FPT independent drain connection

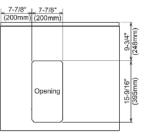




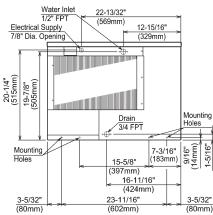


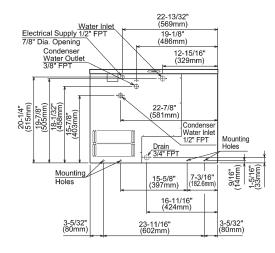
FRONT VIEW

SIDE VIEW



ICE DROP ZONE





WATER-COOLED UNIT

AIR-COOLED UNIT

OPERATING LIMITS

- Ambient Temp Range
- Water Temp Range
- Water Pressure
- Voltage Range

SERVICE

- Panels easily removed and all components accessible for service.
- · Removable/cleanable air filters



TEL 1-800-438-6087 FAX 1-800-345-1325

(80mm)

45 - 100°F

104 - 127V

45 - 90°F 10 - 113psig