AM-50BAE-(AD)D

(ADA Compliant with Customized Door System)

SELF-CONTAINED CUBER WITH BUILT-IN STORAGE BIN

AM-50BAE-DS Item #13172

CUBER DIMENSIONS

AM-50BAE $14^{7/8} \times 22^{5/8} \times 33^{1/2}$

AM-50BAE-AD $14^{7/8} \times 22^{5/8} \times 31^{1/2}$

AM-50BAE-DS $14^{7/8} \times 22^{5/8} \times 33^{1/2}$

AM-50BAE-ADDS $14^{7/8} \times 22^{5/8} \times 31^{1/2}$

*DS - Designed to accommodate custom cabinetry to affix to stainless door.



AM-50BAE

AM-50BAE-AD

ADA Compliant Unit



*Customer responsible for providing cabinetry

AM-50BAE-DS[®]

with Custom Cabinetry

AM-50BAE-ADDS[®]

Air-Cooled **ADA Compliant Unit**



AM-50BAE-DS

AM-50BAE-(AD)DS

AM-50BAE & AM-50BAE-DS

• Undercounter design is less than 34 inches tall

AM-50BAE-AD & AM-50BAE-ADDS

• Undercounter design is less than 32 inches tall, which complies with the Americans with Disabilities Act (ADA)



- Up to 55 lbs. of ice production per 24 hours
- UL approval for outdoor use
- Up to 22 lbs. of built-in storage capacity
- Power switch accessible without panel removal
- Easily disassembled water circuit for easy cleaning
- Front in, front out airflow
- Fewer moving parts for longer life
- -DS Door Reversal Part HS-0229 Available as a Service Part
- Optional kit required for "- DS" models
- Side trim kit available
- Accessory HS-5061 Drain Pump Assembly
- R-134A Refrigerant





Warranty

Valid in United States, Canada, Puerto Rico, & U.S. Territories. Contact factory for warranty in

Two Year - Parts & Labor on entire machine.

One Year - HS-5061 Drain Pump Assembly - Parts & Labor.



AM-50BAE-(AD)DS* SELF-CONTAINED CUBER WITH BUILT-IN STORAGE BIN

DIMENSIONS WxDxH

AM-50BAE / AM-50BAE-DS $14^{7/8} \times 22^{5/8} \times 33^{1/2}$

AM-50BAE-AD / AM-50BAE-ADDS 14^{7/8} × 22^{5/8} × 31 1/2

*DS - Designed to accommodate custom cabinetry to affix to stainless door.

- Air-cooled
- · Air-cooled, ADA compliant

AIR-COOLED

Water Temp° F.	50°
Air Cemp° F.	55 lbs.

UTILITY CONSUMPTION (AIR 70°F/WATER 50°F)

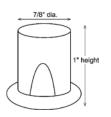
Model Number		duction Cycle Cubes	KWH per 100 LBS.	Potable Water Gal. per 100 lbs.	Condenser Water Gal. per 100 lbs.
AM-50BAE-(AD)DS	0.65	24	9.9	53.7	N/A

SPECIFICATIONS

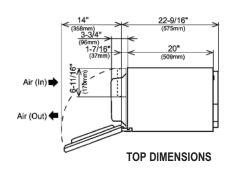
Model Number	Condenser	Amperage	Min. Circuit Ampacity	Shipping Weight
AM-50BAE-(AD)DS	Air-Cooled	3.4	15	115 lbs.*

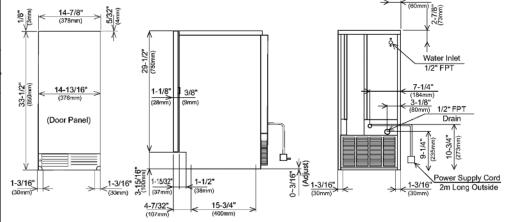
^{*} Without pallet

*AM CUBE DIMENSIONS



*approximate size, image not to scale



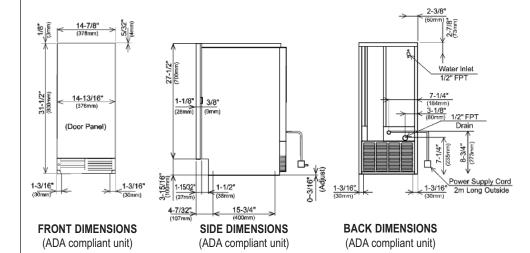


FRONT DIMENSIONS

SIDE DIMENSIONS

BACK DIMENSIONS

2-3/8"



ELECTRICAL & PLUMBING

- 115V/60/1ø
- 15 amp Max Fuse
- I/2" FPT Water Inlet
- I/2" FPT Drain





OPERATING LIMITS

- Ambient Temp Range
- Water Temp Range
- Water Pressure
- Voltage Range
- 45 100°F 45 - 95°F
- 7 II3psig 104 - 127V

OPTIONS

• Side trim kit available

